(19)

(12)





(11) **EP 3 076 396 A1**

EUROPEAN PATENT APPLICATION

(51) Int Cl.:

G21B 3/00^(2006.01)

(71) Applicant: Schiavon, Mauro

(72) Inventor: Schiavon, Mauro

35129 Padova (PD) (IT)

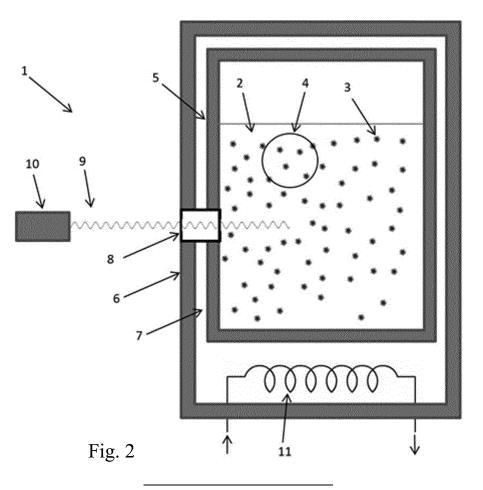
35129 Padova (PD) (IT)

- (43) Date of publication: 05.10.2016 Bulletin 2016/40
- (21) Application number: 16000767.0
- (22) Date of filing: 01.04.2016
- (84) Designated Contracting States:
 AL AT BE BG CH CY CZ DE DK EE ES FI FR GB GR HR HU IE IS IT LI LT LU LV MC MK MT NL NO PL PT RO RS SE SI SK SM TR Designated Extension States:
 BA ME Designated Validation States:
 MA MD
- (30) Priority: 02.04.2015 IT UB20150068

(54) METHOD FOR THE PRODUCING HEAVY ELECTRONS

(57) A method is presented for the continuous production of heavy electrons with extra mass values such that they can be captured by hydrogen ions and give rise to the generation of a neutron flux which optionally can be used to trigger and sustain a low energy nuclear reaction.

This method is based on the physical phenomenon of Localized Plasmon Resonance (Local Surface Plasmon Resonance - LSPR).



10

20

35

Description

[0001] The present invention relates to a method for producing heavy electrons and the relative utilization of said production of heavy electrons in order to trigger and sustain a low energy nuclear reaction.

Background of the invention

[0002] Recently a theory was advanced that combines the energy developed by the "Low Energy Nuclear Reactions" (LENR - Low Energy Nuclear Reactions) with the production of heavy electrons. Briefly, this theory proposed by Widom and Larsen, states that at the base of the development of low-energy nuclear reactions there are appropriate energy resonance conditions of "surface plasmon polaritons" (Surface Plasmon Polariton - SPP) capable of producing heavy electrons that interact with hydrogen ions in a crystal of a metal hydride or of an electrically conductive material that has hydrogen ions on the surface.

[0003] The theory describes how the heavy electrons that are produced are subjected later to electronic capture by hydrogen ions.

[0004] This interaction activity between heavy electrons and hydrogen ions produces neutrons that are captured by atoms of so-called "target" materials that are nearby, transmuting them into new isotopes that subsequently, through nuclear reactions with a low decay energy, release net positive energy in the process. See L. Larsen et al. "Ultra Low Momentum Neutron Catalyzed Nuclear Reactions on Metallic Hydride Surface", European Physical Journal C-Particles and Fields, 46 p. 107-112, 2006, and US Patent No.7,893,414 issued at the same time as Larsen and others.

[0005] Thereafter, the patent application US 2011/0255645 A1, proposed by Zawodny, incorporates by reference U.S. Patent No. N.7,893,414 issued to Larsen et al., and proposes to overcome its drawbacks and disadvantages. Patent application US 2011/0255645 A1 is, however, lacking in more substantial specific and practical aspects.

[0006] In particular, patent application US 2011/0255645 A1 provides for the use of electrically conductive materials "(for example, metals, carbon nano-tubes, graphene, superconducting materials, etc.)".

[0007] Said patent application indicates that these electrically conductive materials can also occur in the form of particles or fibers.

[0008] The very same patent application also takes into consideration that the nanotubes are nanoparticles.

[0009] The nanotubes, however, are not effective in producing large amounts of heavy electrons with extra mass values so that they can be captured by hydrogen ions to form neutrons.

[0010] Therefore, the state of art shows the limits both in the production of heavy electrons with extra mass values such that they can be captured by hydrogen ions to

form neutrons but, above all, because it does not show a device that uses such production and that can trigger and sustain a low energy nuclear reaction.

<u>Objects</u>

[0011] Accordingly, it is an object of the present invention to provide a method for the production of heavy electrons for the utilization of said production of heavy electrons to trigger and sustain a low energy nuclear reaction.

[0012] The present invention achieves these purposes, and is a substantial improvement in the general state of the art.

¹⁵ Description of the invention

[0013] First of all the method is presented, according to this invention, for producing heavy electrons for the utilization of said production of heavy electrons in order to trigger and sustain a low energy nuclear reaction.

[0014] Said method is generally based on the physical phenomenon of Surface Plasmon Resonance (Surface Plasmon Resonance - SPR) which is briefly summarized below. This physical phenomenon causes the resonant

²⁵ collective oscillation of the conduction electrons on the interface surface between a conductive material, with a real part of the negative dielectric constant, and a dielectric material with a positive electric permittivity, if stimulated by incident electromagnetic radiation at a suitable
 ³⁰ resonance frequency.

[0015] The resonance condition is established when the frequency of the incident electromagnetic radiation is tuned with the natural oscillation frequency of the surface electrons, which oscillate against the retraction force of the fixed positive nuclei.

[0016] More particularly, the method that is presented is based on the phenomenon of Localized Surface Plasmon Resonance (LSPR), which is a variant of the physical phenomenon called SPR; in fact, when the surface plasmons are localized in a nanostructure, in turn surrounded by a dielectric medium and said nanostructure is smaller than the wavelength of the incident electromagnetic radiation, the plasmons oscillate coherently around the nanostructure to a specific resonance fre-

⁴⁵ quency if stimulated by an incident electromagnetic radiation in tune with the natural oscillation frequency of the electrons near the surface of the nanostructure.

[0017] The physical phenomenon LSPR, described so far, was already part of the description of patent application US 2011/0255645 A1; said patent application, however, was generic and described inadequately.

[0018] In the present invention a particular type of nanoparticle is used, which because of its size, its particular geometric shape, conformation and physical characteristics is by far the most appropriate and effective com-

pared to those mentioned, for producing said heavy electrons in such quantities as to trigger and sustain a low energy nuclear reaction.

50

[0019] In fact with said particular type of nanoparticles it has been noted that, using a suitable method set out in the present invention, it is possible to produce heavy electrons with such extra mass values that they can be captured by hydrogen ions and give rise to a flux of neutrons that trigger and sustain a low energy nuclear reaction.

[0020] In accordance with the present invention, a method is provided for the production of heavy electrons for the utilization of said production of heavy electrons to trigger and sustain a low energy nuclear reaction.

[0021] This method for the production of heavy electrons uses the following elements that have particular properties and characteristics.

1 - electrically conductive nanoparticles belonging to a particular type of nanoparticles, the nanohorns.

[0022] They are used, in particular, in the present invention for the production of heavy electron carbon nanohorns with a size between 30 and 120nm.Said carbon nanohorns have an almost spherical symmetrical form, have a corrugated surface with the presence of a large number of protrusions, prominences/indentations with small curvature radii.

[0023] Said carbon nanohorns, in fact, have, on the surface, conically shaped nanostructures of the single wall graphene variety that possess high electron mobility capable of considerably amplifying the incident electric field at the resonant frequency.

[0024] Again, said carbon nanohorns feature very high outer surface values per unit weight, with typical production values around 150 - 450 m²/gram;

2 - A dielectric liquid transparent to electromagnetic radiation and which has hydrogen and/or hydroxonium ions dispersed inside it; preferably water with no elements that would alter the characteristics of transparency to electromagnetic radiation. If necessary, the water can be demineralized water or deionized water or distilled water or heavy water or a mixture of said types of water.

3 - A nanofluid achieved by the uniform dispersion of said carbon nanohorns in said dielectric liquid transparent to electromagnetic radiation.

[0025] Said nanofluid can be achieved, dispersing the carbon nanohorns in said dielectric liquid transparent to electromagnetic radiation by means of sonication or by other mechanical dispersion methods.

[0026] Preferably said nanofluid has a concentration of carbon nanohorns in said dielectric liquid between 20 milligrams and 20 grams per liter. 4 - A source of electromagnetic radiation which irradiates said nanofluid with a beam of pulsed electromagnetic radiation, coherent, monochromatic, to the surface plasmon natural resonance frequency of said nanofluid. Said beam of impulsive electromagnetic radiation has pulses with a duration of between 100 nanoseconds and 10 picoseconds, and with a pulse repetition frequency of between 1 Hz and 10000Hz.

[0027] Said beam of electromagnetic radiation has an irradiance between 10^{10} and 10^{13} W/cm².

[0028] In accordance with the invention, the natural frequency of plasmon resonance of said nanofluid, composed of said dielectric liquid and said carbon nanohorns, is detected with a spectrophotometer. With this instrument you run the transmittance spectrum of said nanofluid for different concentrations of carbon nanohorns in the

electromagnetic spectrum of the near ultraviolet, the visible and the near-infrared (wavelengths between 200nm and 1.2μ m). From the analysis of said transmittance

¹⁰ spectrum it appears that, for different concentrations of said nanofluid, the minimum transmittance of the incident electromagnetic radiation, in the spectrum of wavelengths taken into consideration, occurs in correspondence to the wave length of about 260nm. Therefore, at ¹⁵ the wavelength of about 260 nm there is maximum ab-

sorption of incident electromagnetic energy on the nanoparticles uniformly dispersed in said nanofluid.

[0029] From the transmittance spectrum of is also apparent that varying the concentration of said nanofluid
 ²⁰ does not appreciably change the natural frequency of the surface plasmon resonance of said nanofluid.

[0030] The natural frequency of the surface plasmon resonance of said nanofluid is therefore in the band of near ultraviolet region of the electromagnetic spectrum

²⁵ in particular, at the natural frequency of plasmon resonance of said nanofluid, approximately 1.15x10¹⁵ Hz, there is a high surface amplification of the incident excitation electromagnetic field on the nanoparticles.

[0031] The Widom Larsen theory, cited in the prior art,
 ³⁰ for the production of low-energy nuclear reactions provides an essential first step which consists precisely of the production of heavy electrons.

[0032] To produce heavy electrons is necessary to provide extra energy/mass to the electrons that at rest have an energy/mass of about 0.51MeV.

[0033] This extra energy/mass is made available as a result of the strong electric fields that are established in the vicinity of the surface of separation between the nanostructures and the dielectric fluid in which they are uniformly dispersed to form a nanofluid.

[0034] Although the voltage associated with these induced electric fields on the surface of the nanoparticles is modest, in the order of magnitude of at most a few dozen volts, the relative electric fields in play manifest

⁴⁵ themselves in a such a small scale of physical dimensions that said electrical fields can be extremely intense.
[0035] Following these strong surface electric fields, once an electron absorbs energy from said electrical fields an energy/mass to overcome by at least a factor
⁵⁰ 2.53 its energy/mass at rest, it becomes a heavy electron

2.53 its energy/mass at rest, it becomes a heavy electron with a mass that can be captured quickly by a hydrogen ion present in close proximity to said heavy electrons.

[0036] For this to occur, a source of electromagnetic radiation must irradiate the nanoparticle to a frequency value, in tune with the natural frequency of surface plasmon resonance, for a short time and with suitable energy in order to realize, after the surface amplification, an RMS value electric field around the nano particle of at least

55

35

10

15

20

25

10¹¹ V/m.

[0037] In fact, when the electric field, with a frequency in the ultraviolet spectrum, around the nanoparticle reaches and remains, even if for a very short time, at RMS values higher than 10^{11} V/m, the additional energy/mass is made available to the electrons that become heavy electrons such that they can be captured quickly by hydrogen ions in the dielectric liquid near the surface of the nanoparticles.

[0038] To realize the production of heavy electrons with high extra mass values, according to the present invention, a source of electromagnetic radiation is used that irradiates the nanofluid, previously described, with an impulsive electromagnetic radiation beam, coherent, monochromatic at the natural frequency of surface plasmon resonance of said nanofluid.

[0039] Said radiation beam is pulsed and the pulses have a duration of between 100 nanoseconds and 10 picoseconds, with a pulse repetition frequency of between 1Hz and 10000H.

[0040] Said radiation beam has an irradiance between 10^{10} and 10^{13} W/cm2.

[0041] Advantageously, for the purposes of the surface plasmon resonance of said nanofluid, said electromagnetic radiation beam coherent, monochromatic, and collimated should have a frequency in the neighborhood of 1.15x10¹⁵ Hz. Considering, as described previously, that the amplification of the electric field induced on the surface of the nanoparticles over the effective value of 10¹¹ V/m is essential for the production of heavy electrons so they can be captured by hydrogen ions, it is important to consider what the parameters are that according to the physical phenomenon LSPR, on which the present invention is based, contribute to the surface amplification of the electric field; these parameters are considered below.

1 - Nanoparticles with sizes smaller than the wavelength of the incident electromagnetic radiation, therefore nanoparticles with dimensions in a well determined range of values; in fact the incident electromagnetic radiation considered is in the frequency band that affects the near infra-red and the near ultraviolet and the visible, consequently the dimensions of the nanoparticles are usually between a few nanometers and slightly more than 100 nanometers. 2 - Nanoparticles with a surface shape that is always able to receive the maximum amount of incident electromagnetic excitation radiation regardless of the orientation.

3 - Nanoparticles that have corrugated surfaces with the presence of protrusions, prominences/indentations with small curvature radii, such as to constitute "hot spots" for amplification of the surface electromagnetic field.

4 - Nanoparticles having on the surface single wall graphene nanostructures that have therefore a high surface electron mobility.

5 - Nanoparticles with large external surface exposed to the movement of the plasmons and which therefore involve large amounts of plasmons per unit volume in a consistent motion on the surface of said nanoparticles.

[0042] In accordance with the foregoing, a method for obtaining the production of heavy electrons employs as nanoparticles, carbon nanohorns which have the following properties.

1- Dimensions of between 30 and 120nm.

2- Almost spherical symmetry able to receive the same electromagnetic radiation regardless of the incident direction of the same.

3- External corrugated surface with the presence of large number of protrusions, prominences/indentations with small curvature radii, such as to constitute "hot spots" for the amplification of the surface electromagnetic field;

4- Nano particles with high surface electron mobility, a typical feature of graphene type single wall nanostructures, which, when subjected to the phenomenon of Localized Surface Plasmon Resonance (LP-SR), are able to greatly amplify the incident electric field on their surface.

5- Nanoparticles that have very high outer surface values per unit weight 150 to 450 m2/gram.

30 [0043] On the other hand, the nanoparticles (nanotubes) indicated in patent application US 2011/0255645 A1, proposed by Zawodny, do not have such optimal characteristics for the purpose of a high amplification of the surface electric field.

³⁵ **[0044]** In fact, the nanotubes appear to be very elongated nanoparticles with diameters in the order of few nanometers, but with lengths normally higher than the micrometer.

[0045] Consider that for nanoparticles having dimensions much higher than 100nm, the movement of the conduction electrons cannot follow the oscillation of the incident electromagnetic radiation, the electrons move out of phase, resulting in a considerable widening of the absorption spectrum as well as the further displacement

⁴⁵ towards a lower frequency of the plasmon resonance. [0046] Furthermore, the nanotubes, having the shape of tubes, according to their orientation in the dielectric medium, do not always receive the maximum incident electromagnetic radiation.

50 [0047] Again, the nanotubes, given their shape, have two distinct surface plasmon absorption bands, associated with the transverse and longitudinal electronic oscillations; the band with shorter wavelengths originates from the transverse oscillation mode, while that with the longer wavelength from the longitudinal oscillation; as the ratio between diameter and length of the nanotube increases we can observe a change of the wavelength and of the absorption band.

10

15

30

35

40

50

55

[0048] If you wish to use graphene in the form of nano graphene platelets, given the flat shape and the production size usually much greater than 100nm, for graphene nanoplates the same considerations previously made for the nanotubes apply.

[0049] Furthermore, the nano graphene platelets if irradiated with an electromagnetic radiation to its frequency of LSPR phenomena, namely in the field of frequencies that includes the near infrared, the visible and the near ultraviolet, the surface plasmons excited by the radiation propagate on the surface of the graphene nanoplates giving rise, however, to the phenomena of reflection, interference and damping at the edges and at the boundaries between the various layers of nanographene. **[0050]** Said reflection phenomena, interference and

damping would cause the attenuation of the coherent motion of the plasmon polaritons on the surface of the graphene nanoplates.

[0051] Another aspect to consider in the use of carbon nanohorns, relates to the amplification effect of the localized electric field on the surface of the nanoparticles for coupling arising from nanoparticles coming closer together. In fact, with the progressive coming closer of nanoparticles, especially at distances of less than a few nanometers, there occurs the further amplification of the electric field on the surfaces in the zones of the nanoparticles that are facing each other.

[0052] This additional amplification is due to an increase in induced surface charge due to opposite charges on areas facing the nanoparticles.

[0053] The localized amplification of the surface electric field is greater in the case of nanoparticles with a corrugated outer surface with the presence of protrusions, prominences/indentations, a characteristic not found in nanotubes and in graphene nanoplates, while it is typical of the nanoparticles used in this method.

[0054] The advantages set out above, then, of the method according to the invention can be shown below:

advantageously the present method, in order to produce large amounts of heavy electrons, provides for the preferable use as nanoparticles, electrically conductive, carbon nanohorns of dahlia type;

the term carbon nanohorns in the literature, in fact, indicates a family of carbon nanoparticles formed in turn by different kinds of nanoparticles; in fact, they belong to the family of carbon nanohorns the nanoparticles called "seed", "bud", "dahlia" and "petaldahlia" carbon nanohorns;

advantageously, the dahlia type of carbon nanohorns have a size of between 30nm and 120nm; advantageously, said dahlia type of carbon nanohorns have an almost spherical shape capable of receiving the same electromagnetic radiation regardless of the incident direction of the same; advantageously, said dahlia carbon nanohorns have a surface conformation formed by nanocones with single-wall graphene structure with high values of electron mobility and with the presence also of protrusions, prominences/indentations, such as to constitute "hot spots" for further surface amplification of the electromagnetic field;

advantageously, the present method involves the use of a dielectric liquid that is transparent to electromagnetic radiation at the surface plasmon resonance frequency of approximately 1.15x10¹⁵ Hz;

advantageously, the present method, using known techniques, provides for the dispersion of the carbon nanohorns within the dielectric liquid that is transparent to electromagnetic radiation to form a colloid; advantageously, therefore, the method for the production of heavy electrons considers the use of a nanofluid in which the formation of aggregation of the nanoparticles does not occur, in fact, the aggregation and the contact between the nanoparticles would significantly reduce the amplitude of the electric fields on the surface of aggregated nanoparticles in contact, compromising the formation of heavy electrons with high extra mass values;

advantageously, according to the present invention the nanofluid has a concentration varying between 20 milligrams per liter and 20 grams per liter; advantageously, according to the present invention, the method for the production of heavy electrons with high values of extra mass allows, given the values of energy per pulse, pulse duration and wavelength described in this method, the use of impulsive, coherent, monochromatic electromagnetic radiation sources, found among the laser sources produced for industrial and scientific applications;

advantageously, the device which uses the method described in the present invention, preferably employs, among the several possible, lithium salts in solution as "target materials" arranged all around the nanofluid. Said lithium salts, with high values of cross sections, have the function of absorbing the neutrons produced and give rise to a natural cycle of subsequent reactions of low energy nuclear transmutations with subsequent development of thermal energy.

[0055] Other types of materials can be used as target ⁴⁵ materials.

Brief Description of the Drawings

[0056]

Fig.1 represents in simple and schematic way the physical phenomenon of Localized Surface Plasmon Resonance (Localized Surface Plasmon Resonance - LSPR).

Fig.2 schematically represents the device according to the present invention, for the production of heavy electrons able to triggering and sustaining a low energy nuclear reaction.

Fig.3 is an SEM image of a set of dahlia-type carbon nanohorns.

Fig. 4 is a TEM image of a set of dahlia-type carbon nanohorns.

Fig.5 is a TEM image of dahlia-type carbon nano-horns.

Fig.6 shows two nanofluid flasks containing deionized water and dahlia-type carbon nanohorns with different concentrations.

Fig. 7 shows the spectrum of transmittance of a nanofluid consisting of deionized water and dahlia-type carbon nanohorns for different concentrations of dahlia-type carbon nanohorns.

Detailed description

[0057] The present invention is a method for the production of heavy electrons with high values of extra mass where the relative production of these heavy electrons is used in applications that concern the generation of neutrons that possibly can be used to trigger and sustain a low energy nuclear reaction.

[0058] Below is a general description of a non-limiting example of a preferred embodiment of the present invention.

[0059] A physical system based on Localized Surface Plasmon Resonance phenomenon (Local Surface Plasmon Resonance - LSPR) is shown in a simplified and schematic way in Fig. 1.

[0060] Referring to Fig. 1, the LSPR physical system has the following essential elements, the electrically conductive nanoparticles immersed in a dielectric medium, not shown, and an incident electromagnetic radiation on the electrically conductive nanoparticles.

[0061] The present invention is based on the physical phenomenon of LSPR of which it presents the revised and reconsidered characteristic elements in order to achieve the purpose of the present invention.

[0062] Referring to the drawings, and more particularly to Fig. 2, a device 1 is shown schematically for producing heavy electrons in accordance with the present invention.

[0063] To achieve the purpose of the present invention, a dielectric liquid 2, transparent to electromagnetic radiation and which has hydrogen ions and/or hydroxonium dispersed inside, is employed; in particular preferably deionized water is used.

[0064] Inside said liquid dielectric 2 electrically conductive nanoparticles are uniformly dispersed.

[0065] The nanoparticles used are carbon 3 nano-horns.

[0066] Of the four types of carbon 3 nanohorns indicated previously, advantageously in the present detailed example of the method, dahlia-type carbon 3 nanohorns are employed for the production of heavy electrons with a size of between 30 and 120nm. Said dahlia-type carbon 3 nanohorns are shown in figures 3, 4, 5.

[0067] Said dahlia-type carbon 3 nanohorns were dispersed in a uniform manner in the dielectric liquid 2 con-

sisting of deionized water with a concentration of 500mg/l according to the following procedure.

[0068] The dahlia-type carbon 3 nanohorns were mechanically dispersed in a solution composed of the dielectric liquid 2 consisting of deionized water. A first dispersion of the dahlia-type carbon 3 nanohorns was car-

ried out in the dielectric liquid transparent to electromagnetic radiation 2 using a sonicator, then a second dispersion was carried out employing a high pressure homog-

enizer to optimize the final dispersion. With this procedure the long-term stability of the dispersion is ensured.[0069] As a result of these uniform dispersion operations a nanofluid 4 was obtained.

[0070] Fig.6 shows two examples of flasks of nanofluid
 4 consisting of deionized water and dahlia-type carbon
 3 nanohorns with two different concentrations. To determine the natural frequency of the surface plasmon resonance of the nanofluid 4 at different concentrations, the spectrum of transmittance was carried out at room tem 20 perature for several samples of nanofluid 4.

[0071] It was verified that with a concentration of 500 mg/l the natural frequency of plasmon resonance of the nanofluid 4 does not change and remains in the neighborhood of 1.15x101⁵Hz, equal to a wavelength of about 25 260nm.

[0072] As is clear from the spectrum of light transmission of fig. 7, for the wavelength of about 260nm (near ultraviolet), we find the minimum transmittance of the incident electromagnetic radiation in the nanofluid 4.

³⁰ Therefore, at the frequency of about 260 nm the maximum absorption of incident electromagnetic energy on the nanofluid 4 occurs.

[0073] With 500 grams of said nanofluid 4, having a concentration of dahlia-type carbon 3 nanohorns equal
to 500mg/l, an insulated container 5 was filled. The insulated container 5 was placed inside another insulated container 6.

[0074] In the interspace 7, defined between the two said insulated containers, a solution of Lithium Chloride was introduced dispersed in water with a concentration equal to 800grams/liter, said solution is not shown in Fig. 2, said solution of Lithium Chloride dispersed in water an almost saturated concentration equal to 800grams/liter had a weight of about 900 grams (500 grams of water and about 400 grams of Lithium Chloride).

[0075] Once introduced in the interspace 7, the Lithium Chloride solution dispersed in water with a weight of 900 grams, a time sufficient was waited to allow said solution to go into thermal equilibrium with the room temperature. In the device there had been previously made a duct with

a window transparent to electromagnetic radiation 8. [0076] Through said duct with the window transparent to electromagnetic radiation 8, pulses of a beam of electromagnetic radiation 9 were made to impact in the nanofluid 4, inside the metal container 5, having a diameter of about 0.3mm, generated by a laser-type electromagnetic radiation source 10 with a wavelength of 266nm. [0077] Said laser-type electromagnetic radiation 9 at

40

45

50

10

15

20

25

30

45

a frequency of 266nm had a duration of about 2ns, a repetition frequency of about 1Hz, an irradiance of about 5×10^{11} W/cm2.

[0078] The 500 grams of nanofluid 4, initially at 21° C room temperature, enclosed in the insulated container 5, were irradiated by the beam of electromagnetic radiation 9, a laser type, having a diameter of 0.3mm, and a frequency of 266nm, with a pulse of duration of about 2ns, a repetition frequency of about 1 Hz and with a pulse energy equal to approximately 0.35J having an irradiance of about 5×10^{11} W/cm² for approximately 3600 seconds. **[0079]** During this period of time of 3600 seconds, the metal coil for the heat exchange 11 was empty without any circulation of cooling water.

[0080] At the end of the period of 3600 seconds there was a measurement of the temperature of the Lithium Chloride solution dispersed in water with a concentration of 800 grams/liter contained in the interspace 7 and having a weight of about 900 grams.

[0081] Said temperature was 33° C; therefore a temperature rise of 12° C above room temperature.

[0082] Whereas the energy transferred in 3600 seconds from the electromagnetic radiation beam 9, laser type with the characteristics indicated above, was about 1260 J, a net amount of thermal energy was produced that was about 23 times the energy supplied through the beam of electromagnetic radiation 9, collimated and of the laser variety.

[0083] The device 1 allows for the recovery of the net thermal energy produced using the circulation of water in the heat exchange coil 11.

Claims

- Method for the production of heavy electrons comprising at least a first step of making a nanofluid; made by dispersing, through sonication, or else other mechanical dispersion methods in a dielectric liquid transparent to electromagnetic radiation, and which has dispersed inside it hydrogen ions and/or hydroxonium ions, electrical conductive nanoparticles belonging to the type defined as nanohorns; and at least a second irradiation step of said nanofluid with a source of electromagnetic radiation, at the natural surface plasmonic resonance frequency of said nanofluid.
- Method for the production of heavy electrons according to claim 1, characterized by the fact that said 50 nanohorns are carbon nanohorns.
- **3.** Method for the production of heavy electrons according to claim 1 or 2, **characterized by** the fact that said nanohorns are of the dahlia variety.
- 4. Method for the production of heavy electrons according to one of claims 1 to 3, **characterized by** the fact

that said nanohorns have a size between 30 and 120nm.

- Method for the production of heavy electrons according to one of claims 1 to 3, characterized by the fact that said nanohorns possess values of the outer surface per unit of weight of around 140-450 m²/gram.
- 6. Method for the production of heavy electrons according to claim 1, **characterized by** the fact that said dielectric liquid transparent to electromagnetic radiation is composed of water.
- 7. Method for the production of heavy electrons according to claim 1, characterized by the fact that said dielectric liquid transparent to electromagnetic radiation is made from demineralised water or deionized water or distilled water or heavy water or a mixture of said types of water.
- 8. Method for the production of heavy electrons according to claim 1, **characterized by** the fact that the concentration of said nanohorns in said dielectric liquid transparent to electromagnetic radiation is between 20 milligrams and 20 grams per litre.
- **9.** Method for the production of heavy electrons according to claim 1, **characterized by** the fact that said source of electromagnetic radiation irradiates said nanofluid with a beam of electromagnetic radiation pulsed, coherent, monochromatic at the natural frequency of the surface plasmon resonance of said nanofluid.
- Method for the production of heavy electrons according to claim 9, characterized by the fact that the pulses of said beam of impulsive electromagnetic radiation have a duration of between 100 nanoseconds and 10 picoseconds with a repetition frequency
 of the pulses between 1Hz and 10000Hz.
 - Method for the production of heavy electrons according to claim 1 or 9, characterized by the fact that said beam of electromagnetic radiation has an irradiance between 10¹⁰ and 10¹³ W/cm².
 - **12.** Method for the production of heavy electrons according to claim 1 or 9 **characterized by** the fact that said beam of electromagnetic radiation must have a frequency around 1.15x10¹⁵ Hz, with a dielectric liquid as in claim 6 or 7.

EP 3 076 396 A1

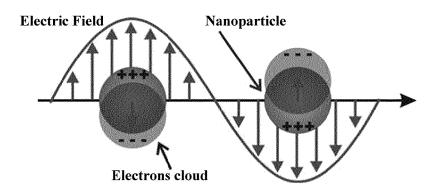
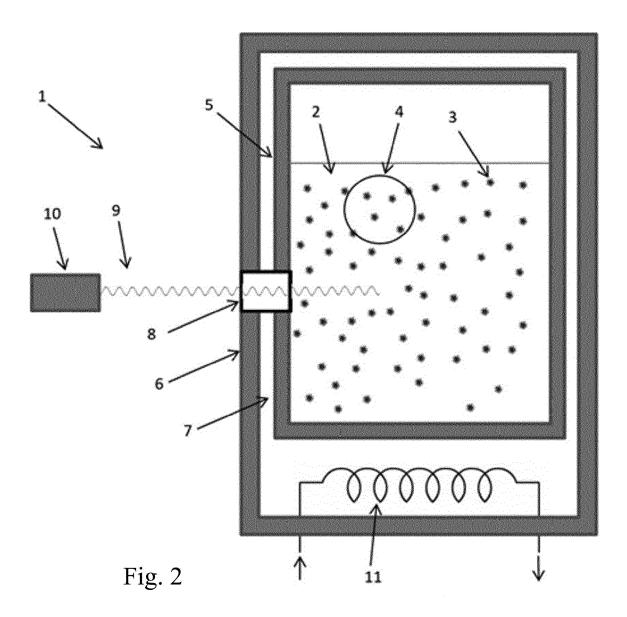

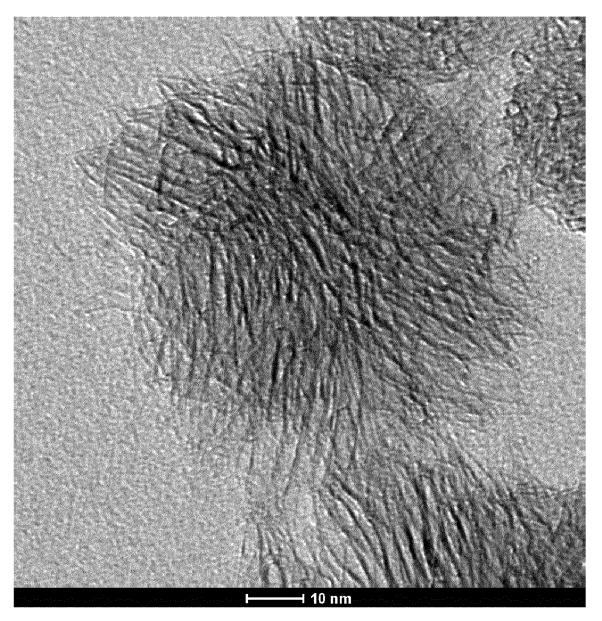


Fig. 1




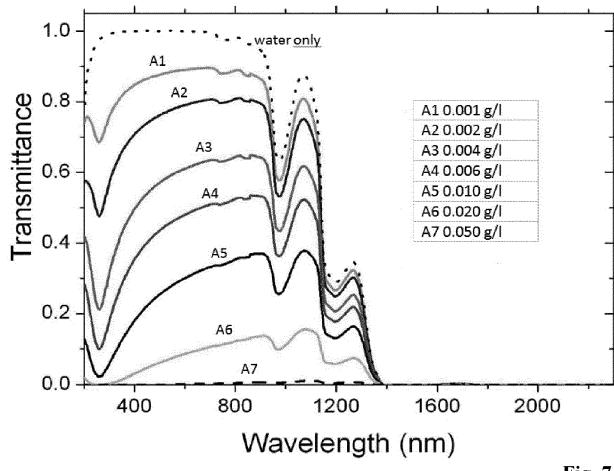
















EUROPEAN SEARCH REPORT

Application Number EP 16 00 0767

10		-	ERED TO BE RELEVANT			
10	Category	Citation of document with in of relevant passa	dication, where appropriate, ages	Relevant to claim	CLASSIFICATION OF THE APPLICATION (IPC)	
15	Y	20 October 2011 (20 * paragraph [0004] * paragraph [0007]	* * - paragraph [0023] *	1-12	INV. G21B3/00	
20	Y	(LENRs)", Lattice Energy LLC ,	ergy Neutron Reactions 2-08-23), pages 1-92,	1-12		
25		XP002751056, Retrieved from the URL:http://www.slid	Internet: eshare.net/lewisglarsen -hightemperature-superc hesaug-23-2012			
30	Y		et al.: "Single-Walled r Hydrogen Storage and laboratory	5	TECHNICAL FIELDS SEARCHED (IPC) G21B	
35		, June 2007 (2007-06), pages 1-23, XP002751057, Retrieved from the Internet: URL:http://web.ornl.gov/sci/hfcitprogram/S torage/H2FSGeohegan.pdf				
40		[retrieved on 2015- * page 20 - page 23				
45						
2		The present search report has b	•			
4C01) 02		Place of search The Hague	Date of completion of the search	Cap	examiner Dostagno, Eros	
50 (100000) 55 600000000000000000000000000000000000	C X : part Y : part docr A : tech O : nor	ATEGORY OF CITED DOCUMENTS icularly relevant if taken alone icularly relevant if combined with anoth ument of the same category nological background I-written disclosure rmediate document	T : theory or principle E : earlier patent doc after the filing dat D : document cited in L : document cited fo & : member of the sa	T : theory or principle underlying the invention E : earlier patent document, but published on, or after the filing date D : document oited in the application L : document oited for other reasons & : member of the same patent family, corresponding document		



EUROPEAN SEARCH REPORT

Application Number EP 16 00 0767

10	Category Y	Citation of document with ir of relevant passa	ndication, where appropriate,	Relevar	t CLASSIFICATION OF THE
10	Y		ages	to claim	APPLICATION (IPC)
		US 2011/233061 A1 (29 September 2011 (2011-09-29)		
15	A	<pre>* paragraph [0006] * paragraph [0027] * paragraph [0034] * paragraph [0043] * claim 1; figures</pre>	 paragraph [0028 paragraph [0045] * 10-12	
20	Y	US 2008/135398 A1 (AL) 12 June 2008 (2 * paragraph [0097]	008-06-12)] ET 3,4	
25	A	WO 2006/119080 A2 (WIDOM ALAN [US]) 9 November 2006 (20 * paragraph [0018] * paragraph [0037] * page 34, paragrap * claim 1 *	106-11-09) * *	S]; 1	
30	A,D	WO 2007/030740 A2 (WIDOM ALLAN [US]) 15 March 2007 (2007 * the whole documen	-03-15)	S]; 1-12	TECHNICAL FIELDS SEARCHED (IPC)
35	A	US 2014/170664 A1 (AL) 19 June 2014 (2 * paragraph [0063] * paragraph [0077]	014-06-19)		
40					
45					
2		The present search report has been drawn up for all claims			
50		Place of search The Hague	Date of completion of the 25 July 20		apostagno, Eros
55	8 2 2 2 2 2 2 2 2 2 2 2 2 2 2 2 2 2 2 2	ATEGORY OF CITED DOCUMENTS ticularly relevant if taken alone ticularly relevant if combined with anot ument of the same category hnological background h-written disclosure rrmediate document	T : theor E : earlie after t D : docu L : docur	T : theory or principle underlying the invention E : earlier patent document, but published on, or after the filing date D : document oited in the application L : document cited for other reasons & : member of the same patent family, corresponding	

EP 3 076 396 A1

ANNEX TO THE EUROPEAN SEARCH REPORT ON EUROPEAN PATENT APPLICATION NO.

5

EP 16 00 0767

This annex lists the patent family members relating to the patent documents cited in the above-mentioned European search report. The members are as contained in the European Patent Office EDP file on The European Patent Office is in no way liable for these particulars which are merely given for the purpose of information.

25-07-2016

10	Patent document cited in search report		Publication date	Patent family member(s)	Publication date
	US 2011255645	A1	20-10-2011	NONE	
15	US 2011233061	A1	29-09-2011	US 2011233061 A1 WO 2011123338 A1	29-09-2011 06-10-2011
	US 2008135398	A1	12-06-2008	US 2008135398 A1 WO 2006073099 A1	12-06-2008 13-07-2006
20	WO 2006119080	A2	09-11-2006	EP 1880393 A2 US 2008232532 A1 WO 2006119080 A2	23-01-2008 25-09-2008 09-11-2006
25	WO 2007030740	A2	15-03-2007	EP 1934987 A2 US 2008296519 A1 WO 2007030740 A2	25-06-2008 04-12-2008 15-03-2007
	US 2014170664	A1	19-06-2014	CA 2821335 A1 US 2014170664 A1	14-06-2014 19-06-2014
30					
35					
40					
45					
50					
	For more details about this annex				
55	C L C For more details about this annex	: see O	fficial Journal of the Europ	pean Patent Office, No. 12/82	

REFERENCES CITED IN THE DESCRIPTION

This list of references cited by the applicant is for the reader's convenience only. It does not form part of the European patent document. Even though great care has been taken in compiling the references, errors or omissions cannot be excluded and the EPO disclaims all liability in this regard.

Patent documents cited in the description

• US 7893414 B [0004] [0005]

• US 20110255645 A1 [0005] [0006] [0017] [0043]

Non-patent literature cited in the description

• L. LARSEN et al. Ultra Low Momentum Neutron Catalyzed Nuclear Reactions on Metallic Hydride Surface. *European Physical Journal C-Particles and Fields*, 2006, vol. 46, 107-112 [0004]